

## DIGITAL PEN GPRS CONFIGURATION





Copyright © 2005 Metalinks. All rights reserved.

The reproduction, transfer, distribution or storage of part or all the content of this document, in any form, without prior written authorization from Metalinks, is prohibited.

PaperPC and MyNotes are registered trademarks of Metalinks. Nokia is a registered trademark of Nokia Corporation. Microsoft is a registered trademark of Microsoft Corporation. Bluetooth is a registered trademark of Bluetooth SIG, Inc. Other product and company names mentioned in this document may be trademarks or brand names for their respective holders.

The use of certain products or services described in this document may require the purchase of a subscription. The availability of certain products or services described in this document may vary depending on the configurations and equipment. The use of PaperPC services implies acceptance of the Terms Of Service (TOS), which can be consulted at the following address:

http://www.clairefontaine-paperpc.com/mynpublic2/html/en/cus.html

Metalinks applies a method of continuous development. As a result, Metalinks reserves the right to make changes and improvements to any product described in this document, without any notice.

Under no circumstances can Metalinks be held responsible for any loss of data or income, nor for any specific damage or incidents, either directly or indirectly.

The content of this document is provided "as is". To the extent permitted by applicable law, no warranties of any kind, express or implied, including but not limited to implied warranties of merchantability and fitness for a particular purpose, shall apply with regard to the accuracy, reliability or content of the document. Metalinks reserves the right to revise this document or to withdraw it at any time without notice.

To ensure the availability of the products, which may vary from region to region, go to the site:

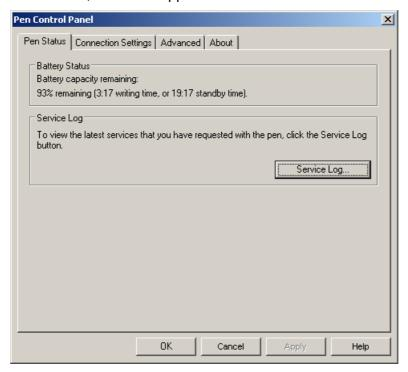
http://www.clairefontaine-paperpc.com

In some countries there may be restrictions on using Bluetooth devices. Check with your local authorities.



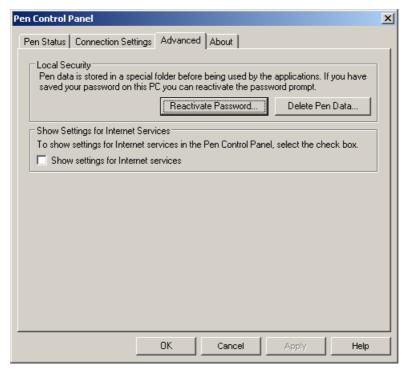
If you need to carry out the GPRS configuration of your digital pen manually:

- 1) Connect your digital pen to your computer via the USB port, the icon at the bottom right of your screen changes from to ,
- 2) Double-click on the icon, a window appears:



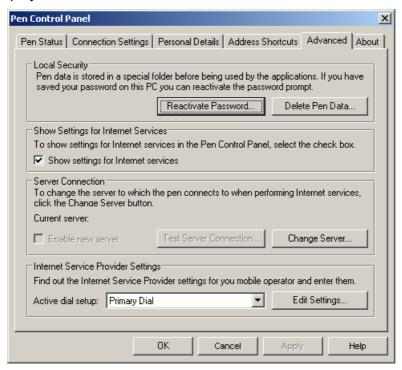
You can also access this window using the "Start" -> "Programs" -> "Digital Pen" -> "Pen Control Panel" menu.

3) Select the "Advanced" tab:

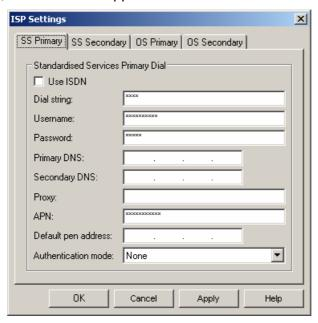




4) Check the "Show settings for Internet Services" box, then click on "Apply", the lower part of the tab is displayed:

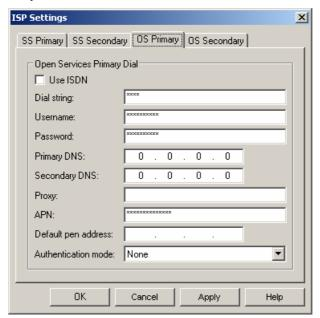


5) Check that the "Active dial setup" field is set to "Primary dial", then click on the "Edit settings..." button, a new window appears:





6) Select the "OS Primary" tab:



- 7) Complete the fields according to your operator, see § 11.5.
- 8) Click on "Apply", then on "OK" and again on "OK" to close the first window.



## **English providers**

Operator	O2	Orange	T-Mobile	Vodafone
Use ISDN	Unchecked	Unchecked	Unchecked	Unchecked
Dialing sequence	*99#	*99#	*99#	*99#
User name	web	/	Username	web
Password	password	/	one2one	web
Primary DNS	0.0.0.0	0.0.0.0	0.0.0.0	0.0.0.0
Secondary DNS	0.0.0.0	0.0.0.0	0.0.0.0	0.0.0.0
Proxy	/	/	/	/
APN	mobile.o2.co.uk	orangeinternet	general.t- mobile.uk	internet
Default pen address	/	/	/	/
Authentication mode	None	None	None	None

## Irish providers

Operator	O2	Vodafone	
Use ISDN	Unchecked	Unchecked	
Dialing sequence	*99#	*99#	
User name	gprs	vodafone	
Password	gprs	vodafone	
Primary DNS	0.0.0.0	0.0.0.0	
Secondary DNS	0.0.0.0	0.0.0.0	
Proxy	1	1	
APN	open.internet	isp.vodafone.ie	
Default pen address	1	1	
Authentication mode	None	None	